Interfederation





SWITCHaai Team aai@switch.ch

Agenda

- Why Interfederation?
- Status
- Scalable Attribute Release
- GÉANT Data Protection Code of Conduct & Privacy Policy
- How to Interfederate in SWITCHaai?

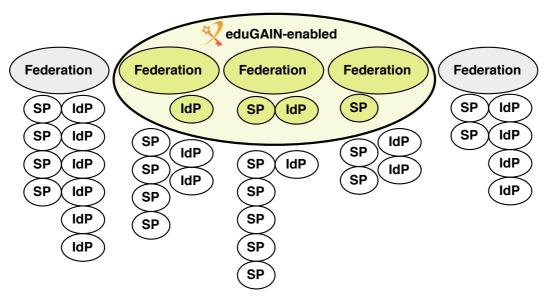
Why Interfederation?

- Federations are mostly of national scope
 - Services may need to register in multiple federations to serve all their users.
 That's time consuming and becomes a huge overhead.
 e.g. EBSCO Publishing is registered in 22 federations!
- · Research projects are mostly multi-national
- Interconnecting national federations → Interfederation
- Register the IdP or SP in only one federation and enable it for interfederation
 - Enable the IdP for interfederation
 - → Its users will be able access services from other federations
 - Enable the SP for interfederation
 - → The service can serve users from other federations



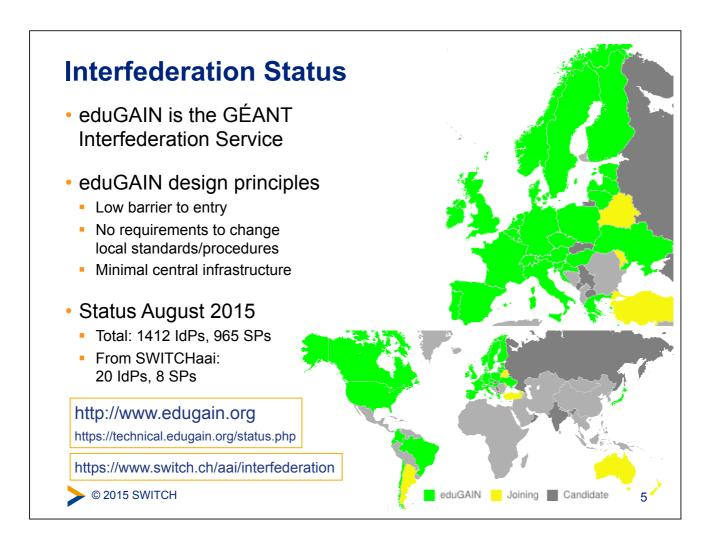
3

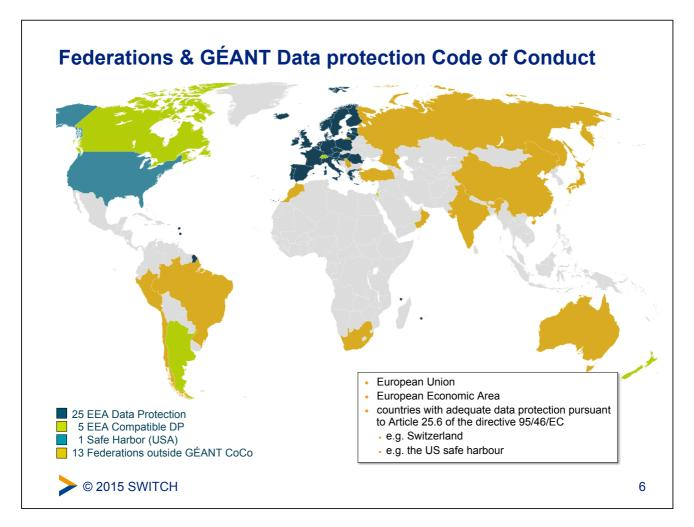
eduGAIN Adoption Width vs. Depth



- Good federation adoption (Width)
- Entity Adoptions (Depth) is growing
- Not every SP has requirements to interfederate

4

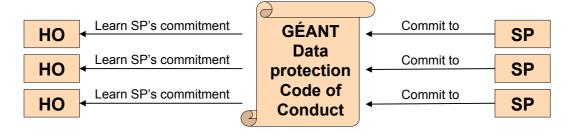




GÉANT Data Protection Code of Conduct

Increase the trust in Service Providers (SPs)

- The method is based on the EU Data Protection directives
- The SP has to provide a Privacy Policy (in English, according to the guideline)
- That will encourage the Home Organisation IdP to release attributes
 - attribute release will scale



Code of Conduct Toolkit

- Data Protection Code of Conduct for SPs in EU/EEA
- Entity category attribute definition for the Code of Conduct
- SAML2 profile for the Data Protection Code of Conduct



© 2015 SWITCH

7

Data Protection Code of Conduct (DP CoCo)

Normative documents

- Data Protection Code of Conduct for SPs in EU/EEA
- Entity category specification for the DP CoCo
- SAML2 profile for the DP CoCo

http://www.geant.net/uri/dataprotectioncode-of-conduct/v1/

Non-normative, informational documents

- Introduction
- Introduction to the DP directive
- Managing DP risks using CoCo
- Privacy policy guidelines for SPs
- What attributes can an SP request
- DP good practice for Home Organisations
- Federation operator guidelines
- Handling non-compliance
- IdP inform/consent GUI guidelines

https://wiki.refeds.org/display/CODE/Data+Protection+Code+of+Conduct+Home

Cookbook for DP CoCo

https://wiki.edugain.org/Data Protection Code of Conduct Cookbook

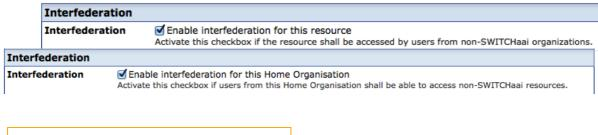


© 2015 SWITCH

8

The Steps to Interfederate in SWITCHaai

- 1) Once per SWITCHaai Participant from the SWITCH Community a signature is required (see next slide)
- 2) SWITCH will set the 'flag' in the Resource Registry
- Now, SP and IdP administrators can opt-in for interfederation;
 - First adapt the SP or IdP configuration according to the "Enabling Interfederation Support" guides
 - The IdP administrator configures user consent
 - Finally the administrator can click the checkbox in the Resource Registry!



https://www.switch.ch/aai/interfederation



9

SWITCHaai Interfederation Access Declaration

Signing the Interfederation Access Declaration asserts:

- 1) the institution is aware of the additional data protection requirements when releasing personal data beyond SWITCHaai participants.
- 2) the institution acknowledges that it is liable for the actions of its End Users according to the "Service Regulations for Services by SWITCH" and the "SWITCHaai Service Description"
- 3) that the IdP supports user consent (for IdPv2 install uApprove)
- 4) the SPs will adhere to the "Data Protection Code of Conduct" (CoCo) and implement a Privacy Policy along the CoCo-criterias

https://www.switch.ch/aai/interfederation https://wiki.edugain.org/How_to_write_the_privacy_policy